SET LAUFEN PRO S

Countertop basin 81096.2





TECHNICAL DATA	
Order no.	81096.2
Certified to	EN 31
Dimensions	550 x 465 mm
Inside dimensions	
of the basin	510 x 303 mm
Specification	Charge 104 – 1 centre tap hole
Special specification	Charge 108 – 3 tap holes
	Charge 109 – without tap hole
	Charge 111 – 1 centre tap hole, without overflow
	Charge 112 - without tap holes, without overflow
	Charge 136 – 3 tap holes, distance 8 inches
	Charge 142 - without tap hole, without overflow
	and without open drain
	Charge 156 - 1 centre tap hole, without overflow
	and without open drain
	Charge 158 - 3 tap holes, without overflow
Weight	16,0 kg

Accessories excl.	Siphon cover, order no. 81996.3
	(3 tap holes not possible)
	Pedestal, order no. 81996.2
Mounting acc. excl.	Mounting set M10 x 140 mm,
	order no. 89988.2
Colours	see colour table

SPECIFICATION TEXT

Countertop basin LAUFEN PRO S, sanitary ceramic

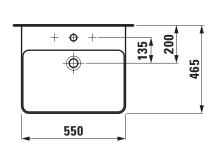
EN 31, dimensions 550 x 465 mm, angular

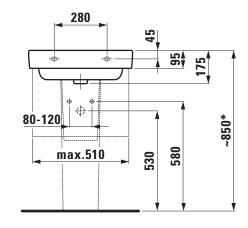
1 centre tap hole

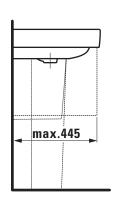
Special feature: overflow channel glazed

Further options / accessories: Surface refinement LCC (only white), 3 tap holes, without tap holes, 1 tap hole without overflow, without tap holes and overflow, 3 tap holes distance 8 inches, without tap holes/ overflow and open drain, 1 tap hole/without overflow and open drain, 3 tap holes without overflow, siphon cover, pedestal, bathtubs, furniture Order no. 81096.2

TECHNICAL DRAWINGS / S 1 : 20







^{* =} Effective height must be fixed according to the height of the pedestal.

