## SET KARTELL BY LAUFEN

## Floorstanding WC pan rimless 82333.7

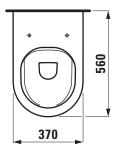


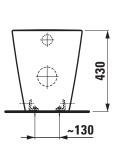
## TECHNICAL DATA

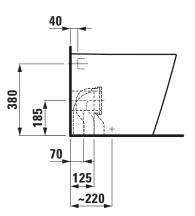
Order no.	82333.7
Certified to	EN 997, EN 33
Specification	rimless
	Washdown for 4,5/3-I-flush
	back to wall
Outlet	horizontal
	vertical 70 and 125 mm
Weight	28,0 kg
Accessories excl.	Floorstanding cistern two-part Universal,
	order no. 82966.0, 82966.1, 82966.3, 82966.4
	WC seat and cover, order no. 89133.2
	WC seat and cover with automatic lowering
	system, order no. 89133.3
Mounting acc. incl.	Device for fixing, order no. 89175.7
Mounting acc. excl.	for outlet vertical 70 mm LAUFEN-connection
	set, order no. 89009.2
	for outlet vertical 125 mm LAUFEN-connection
	set, order no. 89902.7
Colours	see colour table

SPECIFICATION TEXT
Floorstanding WC pan rimless washdown KARTELL BY LAUFEN
sanitary ceramic, for concealed cistern and floorstanding cistern
Universal
EN 997, EN 33, 4,5/3-I-flush, dimensions 370 x 560 x 430 mm,
outlet horizontal, vertical 70 and 125 mm
back to wall, concealed trap, concealed fixation
Special feature: rimless, concealed surfaces directing water are fully
glazed throughout, closed water rim, vacuum checked
Further options / accessories: Surface refinement LCC (only white),
floorstanding cistern two-part Universal 82966.0, 82966.1, 82966.3,
\$2966.4, WC seat and cover $$9133.2,$ WC seat and cover with automatic
lowering 89133.3
Order no. 82333.7

## TECHNICAL DRAWINGS / S 1 : 20







L众UFEN