SET KARTELL BY LAUFEN

Washbasin undersurface ground, shelf right 81833.4



TECHNICAL DATA	
Order no.	81833.4
Certified to	EN 31
Dimensions	600 x 460 mm
Basin capacity	4.8 litre (basin with hidden overflow)
	9.7 litre (basin without overflow)
Specification	Always to be fixed to the wall.
	with special hidden drain
	Charge 111 – 1 centre tap hole, without overflow
Special specification	Charge 112 – without tap holes, without overflow
	Charge 158 – 3 tap holes, without overflow
	Charge 815 – 1 centre tap hole, 1 hole right for
	mixing unit, without overflow
	Charge 814 - 1 centre tap hole, 1 hole right for
	mixing unit, hidden overflow
Weight	15,0 kg
Mounting acc. incl.	Template, order no. 89633.3

Mounting acc. incl.	Valve pre-assembled
	Charge 111, 112, 158, 815 - valve without
	overflow always open, order no. 89830.1
	Charge 814 – pop up valve, order no. 89830.2
Mounting acc. excl.	Siphon DN 32 chrome, order no. 89394.7
	Mounting set M10 x 140 mm, order no. 89988.2
Colours	see colour table

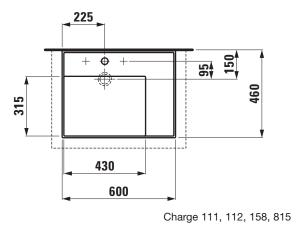
SPECIFICATION TEXT

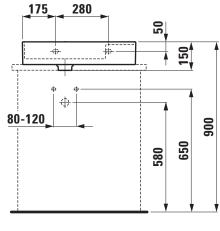
Washbasin undersurface ground KARTELL BY LAUFEN, SaphirKeramik EN 31, dimensions 600 x 460 mm

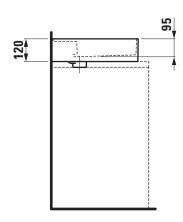
1 centre tap hole, without overflow, valve without overflow always open Special feature: with special hidden drain, valve pre-assembled Further options / accessories: Surface refinement LCC (only white), without tap holes and overflow, 3 tap holes without overflow, 1 centre tap hole with 1 hole right for mixing unit and without overflow, 1 centre tap hole with 1 hole right for mixing unit and hidden overflow, towel frame, bathtubs, shower trays, furniture, accessories

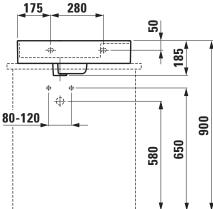
Order no. 81833.4

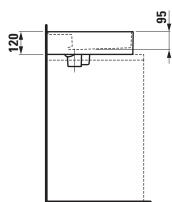
TECHNICAL DRAWINGS / S 1 : 20











Charge 814