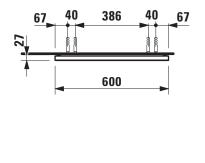
## FRAME 25 MIRROR

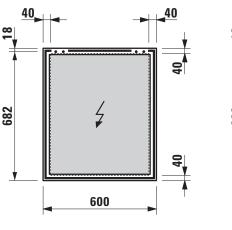
## Mirror without light element 44740.2 Light element for mirror 44747.1 44747.2 44757.1 44757.2

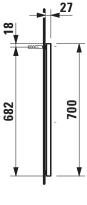


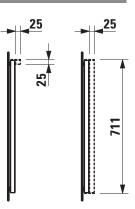
## **TECHNICAL DATA** Order no. 44740.2 / mirror Specification LED light element vertical : 44747.1, 44757.1 / light element fixation with integrated non hinge system 44747.2, 44757.2 / light element with switch 44757.1 - vertical, without switch Certified to IP44 / 44747.1, 44747.2, 44757.1, 44757.2 1x 12W, 4000 Kelvin (daylight), IP44, 230V Dimensions (WxHxD) 600 x 700 x 23 mm (+4 mm gap to wall) / mirror 44757.2 - vertical, with sensor switch 600 x 25 x 25 mm / light element horizontal integrated in the mirror aluminium frame 25 x 711 x 25 mm / light element vertical 1x 12W, 4000 Kelvin (daylight), IP44, 230V Mirror without light: Specification Weight 44740.2 - 6,0 kg mirror glass 4 mm with security foil on the 44747.1, 44747.2 - 1,5 kg back side, integrated in aluminium frame 44757.1, 44757.2 - 1,5 kg Installation set for mirror, order no. 49831.5 electro polished Mounting acc. incl. LED light element horizontal: Mounting information The fortification walls must meet the requirements fixation with integrated non hinge system of the furniture in terms of weight and the supplied 44747.1 - without switch fasteners. This can not be guaranteed, another 1x 12W, 4000 Kelvin (daylight), IP44, 230V method of attachment is chosen. 44747.2 - with sensor switch integrated in the 230V power supply required (only for mirror with mirror aluminium frame (bottom side) light element). 1x 12W, 4000 Kelvin (daylight), IP44, 230V

## **TECHNICAL DRAWINGS / S 1 : 20**









Optional: light element horizontal / vertical